Monitoring of the endemic Sinci Roton Plus butterfly Pseudonbiletes singious in the St

# Monitoring of the endemic Sinai Baton Blue butterfly *Pseudophilotes sinaicus* in the St Katherine Protectorate, South Sinai

Francis Gilbert \*  $^1$ , Sabreen Rashad  $^2$ , Mohamed Kamel  $^2$ , Alaa El Din Ismail  $^2$ , Mike James  $^1$  & Samy Zalat  $^3$ 

- 1 School of Biology, University Park, University of Nottingham, Nottingham NG7 2RD, UK.
- 2 St Katherine Protectorate Management Unit, St Katherine, South Sinai, Egypt
- 3 Department of Zoology, Suez Canal University & El Tiba University, El Ola, Saudi Arabia.

#### **Abstract**

Results of the monitoring of the Sinai Baton Blue butterfly in its stronghold of Farsh Shoeib on Gebel Safsafa in the St Katherine Protectorate between 2004-9 is analysed to compare them with the detailed study of Mike James in 2002-3. The butterfly appears to have a three-year population cycle, with its population crashing regularly to very low levels. The conservation implications are discussed.

Keywords: critically endangered, Thymus decussatus

#### Introduction

The Sinai Baton Blue butterfly, *Pseudophilotes sinaicus* Nakamura 1975, is endemic to a tiny area of the high mountains of South Sinai, its known distribution entirely contained within the great Ring Dyke surrounding the town of St Katherine (James *et al.* 2003). In fact, all known patches of its host-plant, the near-endemic Sinai Thyme (*Thymus decussatus* Benth.: Lamiaceae), and hence all known populations of the butterfly, lie within a radius of 3 km centred on St Katherine. After the initial description of *Pseudophilotes sinaicus* by Ichiro Nakamura (1975), very few additional observations were reported until 2001, when Mike James discovered 25 local populations, each one occupying a discrete patch of thyme (James *et al.*, 2003). These are likely to represent all, or a large proportion of its worldwide distribution and James *et al.* (2003) estimated the combined total population size in 2001 was approximately 3,000 adults, with its stronghold (about 500 butterflies in 2002: James 2006c) in Farsh Shoeib on Gebel Safsafa, the massif leading to Mt Sinai itself. These data place the Sinai Baton Blue in the Critically Endangered category of the IUCN Red List (see Gilbert & Zalat 2008).

Mike James' detailed ecological, behavioural and population study (James *et al.* 2003; Hoyle & James 2005; James 2006a,b,c,d,e,f) laid the groundwork not only for conserving it, but also for using this butterfly to inform and educate the Egyptian public, including the local Bedouin, of the importance of conserving Egypt's natural heritage, and of the importance of the St Katherine Protectorate, established in 1996 and managed by John Grainger until 2002. The Protectorate and the World Heritage Cultural Site in 2002 contained within it form one of the world's greatest places, with enormous religious, cultural and biological significance (see Grainger & Gilbert 2008). The butterfly forms a significant part of the publicity campaigns and Visitor Centre for the Protectorate, for James (2006f) established that it has a strong claim to be the smallest butterfly in the world, making it even more significant in conservation.

The St Katherine Protectorate was established with a grant from the EU, but since this grant finished in 2002 the management unit has struggled to maintain all their activities under a reduced financial regime. They have managed to carry out monitoring of the Sinai Baton Blue in Farsh Shoeib, even if patchily, and we report the results of this programme here.

#### **Materials & Methods**

The baseline study was carried out in 2002-3 (James 2006c,d,e,f) in Farsh Shoeib using a mark-release-recapture (MRR) method carried out over 97 consecutive days, from 8th April to

<sup>\*</sup> Author for correspondence: email: francis.gilbert@nottingham.ac.uk

13th July 2002. Every day from dawn to sunset, two field workers continuously walked at a slow pace a pre-determined route that passed every thyme plant, examining each plant regularly throughout the day for newly eclosed butterflies as well as individuals already marked. Because of the intensive marking effort, the majority of butterflies were marked at or close to their minimum possible age; 84% of the population in Farsh Shoeib was captured and marked, and on average only 15% of the estimated population was not recorded on a given day, but then observed on the next or subsequent days – i.e. were missed on a typical day's recording. The MRR study was repeated in 2003, simultaneously in Farsh Shoeib and its five neighbouring patches of thyme, coinciding with a severe drought, and hence much smaller population sizes than in 2002, with many days with no (re)captures.

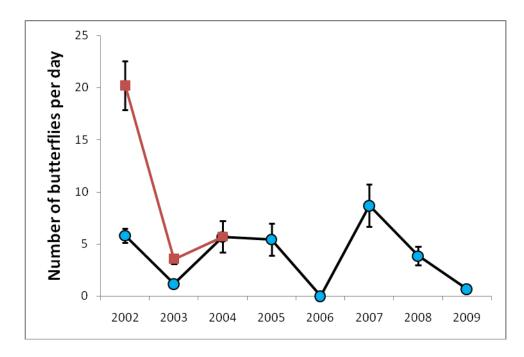
In 2004-9 Farsh Shoeib was visited 8-13 times during the flight season between the end of April and the end of July; only in 2006 was this not possible, with only three visits. Visits were at least three days apart, and lasted from 3 to 10 hr. Since James (2006c) estimated that daily survival was only 0.76 (males) to 0.67 (females), most butterflies survived 4-5 days at most; this implies that many sampling occasions counted different sets of butterflies, and recounting of the same individuals was relatively low. Butterflies were marked, but intensive Jolly-Seber analysis was not possible because of the erratic visit pattern and the size of the gap between surveys; in 2008 visits were closer in time, and so a simple Lincoln Index approach was adopted, lumping data across groups of surveys.

### **Results**

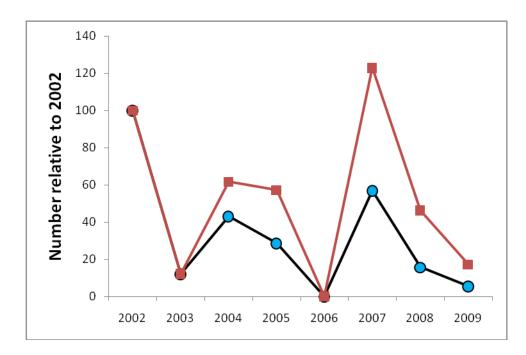
The raw data of the number of butterflies seen each day in Farsh Shoeib is given in Appendix 1, and the scattered data for other wadis is given in Appendix 2. A summary of the Farsh Shoeib data (Table 1) needs careful interpretation because the intensity of the surveying in 2002-3 could not be matched in subsequent years. As long as the numbers seen in the surveys of 2004-2009 are comparable to the number of marked individuals recorded by James in 2002-3, then the data for "number of individuals seen per day" of Table 1 are comparable. If the numbers from the 2004-9 surveys include repeat observations from the same individuals, then the comparable line is "number of sightings per day". When plotted (Figs 1 & 2), there is an intriguing suggestion of a three-year cycle in numbers.

**Table 1:** Summary of survey data for sightings of the Sinai Baton Blue butterfly in Farsh Shoeib: raw data is in Appendix 1. Because data from 2002-3 involved several surveys every day and hence abundant recounting of the same individuals across days, we have corrected the number seen per day by the ratio of the number seen / number of individuals (eg 1496/431 for 2002). This is in order to generate comparable data to the 2004-9 surveys. The 'adjusted number of sightings' looks at the number of butterflies seen relative to the same survey days in 2002 (set at 100), and finally we adjust for the different number of hours spent in the field.

	2002	2003	2004	2005	2006	2007	2008	2009
number of butterflies seen	1523	181	57	60	0	113	54	9
number of individuals marked	431	60	57	60	0	67	54	9
number seen 29/4 to 21/7	1496	181	57	60	0	113	54	9
number of individuals	431	60	57	60	0	113	54	9
days of survey	74	51	10	11	3	14	13	9
man-hours surveying	1776	1224	84	66	15	72	57	50
number of sightings per day	20.2	3.5	7.1	7.5	0.0	8.7	5.5	0.9
number of individuals seen per day	5.8	1.2	7.1	7.5	0.0	8.7	5.5	0.9
number seen on same survey days in 2002	1496	1496	132	210	10	199	350	145
adjusted number of sightings	100	12.1	43.2	28.6	0.0	56.8	15.7	5.5
adjusted for hours of survey effort	100	12.1	61.7	57.1	0.0	123.0	46.3	17.2



**Fig 1:** The mean number of butterflies seen per day in Farsh Shoeib (± s.e.). The blue circles assume that the post-2003 surveys always see different individuals; ; the red-brown squares record the absolute number of sightings (including marked individuals, and hence resightings of the same individuals)



**Fig 2:** The number of butterflies seen per day in Farsh Shoeib relative to the same survey dates of 2002 by James (2006c) (blue circles); the red-brown squares show the data adjusted for survey effort, since the James study surveyed for 12 hr per day, whereas the later 2004-9 fieldwork surveyed for 3-10 hrs per day.

In 2008 and 2009, butterflies were marked on capture, just as in James (2006c), and by lumping groups of survey days we were able to get some Lincoln-Index estimates of population sizes (Table 2). In 2008 the numbers are very comparable with those of 2002 (James 2006c), with the peak number of more than 80 butterflies being one-third higher than

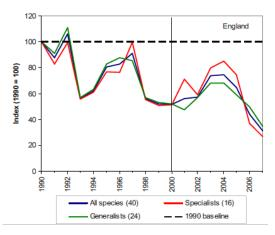
the highest numbers that Mike James reported. In 2009 there were very few butterflies seen, even on dates that should have been the peak of the flight season: no marked butterflies were resighted, and hence no estimates are possible.

**Table 2:** Using the Lincoln Index on data from 2008 when an MRR study was attempted. Some lumping of data across survey days has been necessary to get estimates. Periods are: period1 = 12-20 May, period2 = 20-28 May, period3 = 2-7 June, period4 = 7-8 June. n1 = number captured on first visit and marked; n2 = number captured on second visit; m = number of those captured on the second visit that were marked; N = estimated population size; se = standard error. The overall value is sumply the summed estimates, with an s.e. from the summed variances.

	period1	period2	period3	period4	overall
n1	10	7	7	8	
n2	14	10	8	6	
m	1	2	4	2	
N	81.5	28.3	13.4	20.0	176.9
se	40.1	9.9	2.4	6.5	43.6

#### **Discussion**

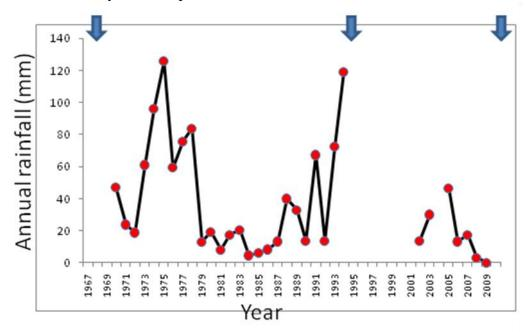
The most interesting finding here is the possibility that the Sinai Baton Blue undergoes long-term population cycles of about three years. Such cycles are well known in Lepidoptera in general (Esper *et al.* 2006), and also in butterflies: Fig 3 shows aggregated data across a number of butterfly species monitored under the Butterfly Monitoring Scheme in England, showing obvious cycles of between five and eight years. There are many causes of population cycling (see Stone 2006) so it would be premature to speculate here on the possible causes of a putative cycle in the Sinai Baton Blue. Modern theories suggest that several components may be involved: delayed density dependence and its subtle effects (eg Smith *et al.* 2006), weather, biotic interactions (such as predators and competitors) and disease (Dwyer *et al.* 2004). Weather records in St Katherine are patchy at best: an obvious possibility is a relationship with rainfall, but the available data (Fig 4) although suggesting the possibility of a cycle clearly does not match the putative cycle here.



**Fig 3:** The decline of butterflies in the UK superimposed upon clear 5-8-yr population cycles (from Butterfly Conservation, Centre for Ecology & Hydrology, UK).

In the case of the Sinai Baton Blue, there is some evidence of density-dependent effects on larval survival (James 2006b), and we know that its populations are strongly affected by the presence of the ants *Lepisiota obtusa* (which enhance survival) and *Crematogaster aegyptiaca* (which kills and eats butterfly larvae) (James 2006b). Nothing is known of any parasitoids or

diseases of the Sinai Baton Blue beyond the observations of James (2006f), where he suggested that the parasitism rates were very low, and he had seen a larva attacked by a fungus. Whether there is some kind of interaction with its host-plant that leads to population cycles remains to be discovered: it would certainly be possible for density-dependent effects on growth of larvae in one year to affect mean female size (and hence egg number, and possibly the timing of phenology) in the following year. There may also be impacts of larval feeding on subsequent flowering in the following year by the Sinai Thyme, affecting the synchrony between butterfly and host-plant.



**Fig 4:** Total annual rainfall data for the years 1970-2010, as far as they are available. The winter of 2010-11 has seen huge floods in Feb 2011, and so the annual rainfall will be high for 2011. The arrows indicate years of floods, but rainfall is very patchy in these deserts and floods can occur in one wadi while the adjacent one is completely dry (Perevolotsky 1987).

The population dynamics adduced here emphasize the vulnerability of the Sinai Baton Blue butterfly. When modelling the impact of climate warming on its long-term prospects, Hoyle & James (2005) noted that populations appeared to vary a lot between years, judging from the population crash in Farsh Shoeib between 2002 and 2003. This tremendous variation is underlined by the data shown here. Since Farsh Shoeib contained by far the largest population of butterflies in 2002, it is to say the least worrying that its populations appear regularly to crash to very low levels every three years, risking extinction of this population. It is fortunate that the metapopulation structure of the thyme patches appears to buffer the metapopulation against such catastrophic events (Hoyle & James 2005).

These results emphasize just how critical it is to continue monitoring this flagship species for the St Katherine Protectorate, one of the very few animals endemic to the park. It is essential to safeguard its long-term future.

#### Acknowledgements

We thank Mike James for his superb foundation study, funded by the Leverhulme Trust 'Study Abroad Studentship'; monitoring from 2004-8 was funded by the St Katherine Protectorate managed by Mohamed Qotb for the Nature Conservation Sector of the Egyptian Environmental Affairs Agency under Dr Mustafa Fouda; in 2009 monitoring was funded by a Rufford Small Grant to Alaa El Din Ismail. We thank Karim Omer, Ahmed Abdallah, Hatem Shaban, Mohamed Metwaly and Abd Allah Nagi for surveying on particular days.

#### References

- Esper J, Büntgen U, Frank DC, Nievergelt D & Liebhold A (2006) 1200 years of regular outbreaks in alpine insects. Proceedings of the Royal Society of London B 274: 671-9
- Gilbert F & Zalat S (2008) The butterflies of Egypt: atlas, Red Data listing & conservation. Illustrated by Ahmed Gheith. BioMAP, EEAA, Cairo
- Grainger J & Gilbert F (2008) Cultural and spiritual values of Protected Landscapes the St Katherine case study. pp. 1-17 in Mallarach JM (ed) Cultural and Spiritual Values of Protected Landscapes and Seascapes.
- Hoyle M & James M (2005) Global warming, human population pressure and viability of the world's smallest butterfly. Conservation Biology 19(4): 1113-1124.
- James M (2006a) Metapopulations and the Sinai Baton Blue (Pseudophilotes sinaicus Nakamura): an introduction. Egyptian Journal of Biology 8: 7-16
- James M (2006b) Interactions among species in a tri-trophic system: the influence of ants on the distribution of the Sinai Baton Blue butterfly. Egyptian Journal of Biology 8: 17-26
- James M (2006c) Demographic processes in a local population: seasonal dynamics of the Sinai Baton Blue butterfly. Egyptian Journal of Biology 8: 27-38
- James M (2006d) Immigration and emigration in the Sinai Baton Blue butterfly: estimates from a single patch. Egyptian Journal of Biology 8: 39-50
- James M (2006e) Intra-patch movement in the Sinai Baton Blue butterfly: influence of micro-habitat and individual characteristics. Egyptian Journal of Biology 8: 51-66
- James M (2006f) The natural history of the Sinai Baton Blue: the smallest butterfly in the world. Egyptian Journal of Biology 8: 67-83
- James M, Gilbert F & Zalat S (2003) Thyme and isolation for the Sinai Baton Blue butterfly (Pseudophilotes sinaicus). Oecologia 134: 445-453
- Nakamura I (1975) Descriptions of two new species of butterflies (Lepidoptera, Lycaenidae) from the South Sinai. Journal of Entomology 44(B): 283-295
- Perevolotsky A (1987) Territoriality and resource sharing among the Bedouin of South Sinai: a socio-ecological interpretation. Journal of arid Environments 13: 153-161
- Smith MJ, White A, Lambin X, Sherratt JA & Begon M (2006) Delayed density-dependent season length alone can lead to rodent population cycles. American Naturalist 167: 695-704
- Stone L (2006) A three-player solution. *Nature* 430: 299-300.

# الملخص العربي

## تقييم حالة فراشة سيناء الزرقاء الصغيرة (بسيدوفيلوتس سينايكا) المتوطنة في محمية سانت كاترين، جنوب سيناء

 $^2$ صابرین رشاد $^1$  – محمد کمال $^1$  – علاء الدین إسماعیل $^1$  – مایك جیمس $^2$  – سامی زلط $^3$  – فر انسیس جلبر ت

- 1- محمية سانت كاترين سانت كاترين جنوب سنياء مصر
  2- قسم العلوم البيولوجية جامعة نوتنجهام المملكة المتحدة
- 3- قسم علم الحيوان جامعة قناة السويس وحالياً بجامعة طيبة العلا المملكة العربية السعودية

تم خلال هذه الدراسة متابعة وتقييم حالة أحد أندر أنواع الفراشات في العالم وهي فراشة سيناء سينايكا) والتي تتوطن في مناطق الجبال العالية بمحمية سانت كاترين دون مناطق العالم أجمع . تم متابعة أعداد أفراد الفراشة في منطقة قرش شُعَيب بجبل الصفصافة داخل محمية سانت كاترين خلال السنوات من 2004 حتى 2009م وتم مقارنة تلك النتائج مع الدراسة التفصيلية التي قام بها مايك جيمس خلال عامى 2002 - 2003م. أوضحت النتائج أن الفراشة لها دورة تواجد تمتد لفترة ثلاث سنوات حيث تُصل أعداد الفراشات إلى أدنّى مستوى لها السنة الثالثة، مما يهدد حياتها بالخطر ولذاً فإنه من الهام در اسة كيفية المحافظة على أفر اد تلك الفر اشة و هذا ما تم مناقشته خلال هذا البحث

**Appendix 1:** Raw data from surveying the Sinai Baton Blue butterfly in Farsh Shoeib. 2002 and 2003 come from intensive data collected by Mike James (see James 2006c,d,e) and represent the total number of different individual butterflies seen each day, but the same individuals are seen across days (number of individuals in total was 431 [2002] and 60 [2003]). Data from 2004-9 are counts of butterflies seen during single survey walks, and mostly represent different individuals because of the time gap between repeat censuses.

Date	Day	2002	2003	2004	2005	2006	2007	2008	2009
08/04/2002	1	1	0						
09/04/2002	2	0	0						
10/04/2002	3	0	0						
11/04/2002	4	0	0						
12/04/2002	5	0	0						
13/04/2002	6	0	0						
14/04/2002	7	0	0						
15/04/2002	8	3	0						
16/04/2002	9	4	0						
17/04/2002	10	1	0						
18/04/2002	11	0	0						
19/04/2002	12	1	0						
20/04/2002	13	0	0						
21/04/2002	14	0	0						
22/04/2002	15	0	0						
23/04/2002	16	3	0						
24/04/2002	17	5	0				0		
25/04/2002	18	5	0				0		
26/04/2002 27/04/2002	19	1	0						
28/04/2002	20 21	0 3	0						
29/04/2002	22	3	0				1		3
30/04/2002	23	4	0				1		3
01/05/2002	24	7	0						
02/05/2002	25	7	1						
03/05/2002	26	4	2				5		
04/05/2002	27	10	1				3		
05/05/2002	28	8	2						
06/05/2002	29	7	1						
07/05/2002	30	10	0						
08/05/2002	31	11	0				10		
09/05/2002	32	10	0		2				
10/05/2002	33	14	0						2
11/05/2002	34	15	0						
12/05/2002	35	15	1				8	9	
13/05/2002	36	22	3						
14/05/2002	37	16	1						
15/05/2002	38	22	6		6				
16/05/2002	39	17	2						
17/05/2002	40	27	1				13		
18/05/2002	41	25	3					11	2
19/05/2002	42	29	9						
20/05/2002	43	31	9					3	
21/05/2002	44	39	12						
22/05/2002	45	39	10		10		9		
23/05/2002	46	46	10						
24/05/2002	47	33	9				22	3	0
25/05/2002	48	49	8						
26/05/2002	49	41	1		9			6	0
27/05/2002	50	42	7				_	4	0
28/05/2002	51	55	9				6	4	
29/05/2002 30/05/2002	52 53	63	5		7				
31/05/2002	55 54	67 64	0 4		/				
01/06/2002	55	55	4						
02/06/2002	56	65	3					7	
03/06/2002	57	59	1	9				,	
04/06/2002	58	53	5						
05/06/2002	59	58	5						
06/06/2002	60	43	0						
07/06/2002	61	41	2					4	
08/06/2002	62	26	2					4	
09/06/2002	63	27	2					•	
10/06/2002	64	27	0	12					
11/06/2002	65	23	8						
12/06/2002	66	18	8	11					

Gilbert et al.: Monitoring of the Sinai Baton Blue butterfly

13/06/2002	67	14	5						1
14/06/2002	68	1	4						
15/06/2002	69	15	3	5	14				0
16/06/2002	70	15	2						
17/06/2002	71	16	0						
18/06/2002	72	13	3						
19/06/2002	73	15	4					3	
20/06/2002	74	14	2						
21/06/2002	75	10	1	13	11	0			
22/06/2002	76	0	0					0	
23/06/2002	77	0	0						
24/06/2002 25/06/2002	78 70	10	0				22		
26/06/2002	79 80	7 0	0			0	23	0	
27/06/2002	80 81	0	0			U		U	0
28/06/2002	82	4	0		1				U
29/06/2002	83	2	0		1				
30/06/2002	84	1	0					0	
01/07/2002	85	2	0					v	1
02/07/2002	86	2	0					0	
03/07/2002	87	3	0	5					
04/07/2002	88	2	0						0
05/07/2002	89	1	0		0				
06/07/2002	90	1	0						
07/07/2002	91	0	0				5		
08/07/2002	92	0	0						
09/07/2002	93	0	0				4		
10/07/2002	94	0	0		0	0			0
11/07/2002	95	1	0						
12/07/2002	96	0	0						
13/07/2002	97	0	0		0				
14/07/2002	98	0	0				4		
15/07/2002	99	0	0						
16/07/2002	100	0	0	1					
17/07/2002	101	0	0						
18/07/2002	102	0 0	0						
19/07/2002 20/07/2002	103 104	0	0						
21/07/2002	105	U	U				3		
22/07/2002	106						3		
23/07/2002	107								
24/07/2002	108						0		
25/07/2002	109								
26/07/2002	110								
27/07/2002	111			1					
28/07/2002	112								
29/07/2002	113						0		
30/07/2002	114								
31/07/2002	115								
01/08/2002	116								
02/08/2002	117			0					
03/08/2002	118								
04/08/2002	119								
05/08/2002	120								
06/08/2002 07/08/2002	121 122								
07/08/2002 08/08/2002	122								
09/08/2002	123 124								
10/08/2002	124								
11/08/2002	126								
12/08/2002	127			0					
13/08/2002	128			V					
-2. 23, 2002									

Appendix 2: Other observations of Sinai Baton Blue butterflies in other sites

year	day	place	number	sexes	observer
2004	7-Jun	Gebel Ahmar	6	4♀ & 2♂	1
2004	19-Jun	Gebel Ahmar	4	2♀&2♂	1
2004	1-Jul	Gebel Ahmar	6	4♀&2♂	1
2004	6-Jul	Gebel Ahmar	9	5♀&4♂	1
2004	31-Jul	Gebel Ahmar	2	1♀&1♂	1
2004	5-Aug	Gebel Ahmar	0		1
2004	19-Aug	Gebel Ahmar	0		1
2005	17-May	Gebel Ahmar	7	2♀&5♂	1
2005	24-May	Gebel Ahmar	6	2♀&4♂	1
2005	28-May	Gebel Ahmar	7	3♀&4♂	1
2005	12-Jun	Gebel Ahmar	3	2♀&1♂	1
2005	18-Jun	Gebel Ahmar	4	2♀&2♂	1
2005	26-Jun	Gebel Ahmar	5	2♀&3♂	1
2005	7-Jul	Gebel Ahmar	0	, -	1
2006	2-Jul	Gebel Ahmar	0		1
2007	8-May	Sefsafa (Elias)	2		2
2007	24-May	Sefsafa (Elias)	2		2
2007	28-May	Sefsafa (Elias)	2		2
2004	5-Jun	Gebel Rabba	2	1♀&1♂	1
2004	17-Jun	Gebel Rabba	7	4♀&3♂	1
2004	10-Jul	Gebel Rabba	7	2♀&5♂	1
2004	25-Jul	Gebel Rabba	3	1♀&2♂	1
2004	9-Aug	Gebel Rabba	0		1
2005	17-May	Gebel Rabba	13	8♀ &5♂	1
2005	17-May	Gebel Rabba	10	4♀&6♂	1
2005	12-Jun	Gebel Rabba	1	18	1
2005	18-Jun	Gebel Rabba	9	4♀&5♂	1
2005	26-Jun	Gebel Rabba	4	3♀&1♂	1
2005	7-Jul	Gebel Rabba	0		1
2007	8-May	Sefsafa (Loza)	6		2
2007	22-May	Sefsafa (Loza)	3		1
2007	24-May	Sefsafa (Loza)	3		2
2007	28-May	Sefsafa (Loza)	6		2
2008	12-May	Sefsafa (Loza)	1	19	1
2009	19-May	Sefsafa (Loza)	1	1♀	1
2009	12-Jun	Sefsafa (Loza)	5		3